WHICH CHOE?

surveyed 112 students about various political and social questions prevalent in today's climate.

6.3% 3 19.8% 32.4% **ON A SCALE**

FROM 1 (NOT AT ALL) TO 4 (A LOT), **HOW MUCH DOES A PERSON'S POLITICAL AFFILIATION AFFECT THEIR RELATIONSHIP**

WITH YOU?

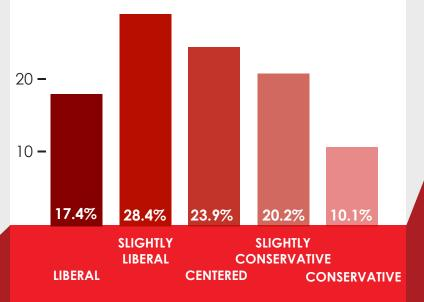


SHOULD TEACHERS VOICE THEIR POLITICAL OPINIONS IN CLASS?

DOES RELIGION INFLUENCE YOUR POLITICAL BELIEFS?

NO, NOT YES NO **RELGIOUS** 40% 43% 17%






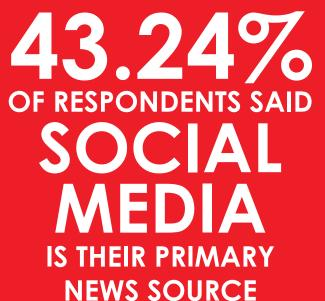
DO YOU CONSIDER YOURSELF TO BE LIBERAL **OR CONSERVATIVE?**

17.1% VOTE

OF ELIGIBLE WESTLAKE STUDENT **VOTERS PLAN TO NOT VOTE IN** THE 2020 ELECTION



SAY THEY AREN'T VERY WELL EDUCATED ON U.S. POLITICS







HARDER EASIER

20 debate | westlakefeatherduster.com

41.4%

20-21--infographic debate real.indd All Page 3/11/2020 9:27:18 AM